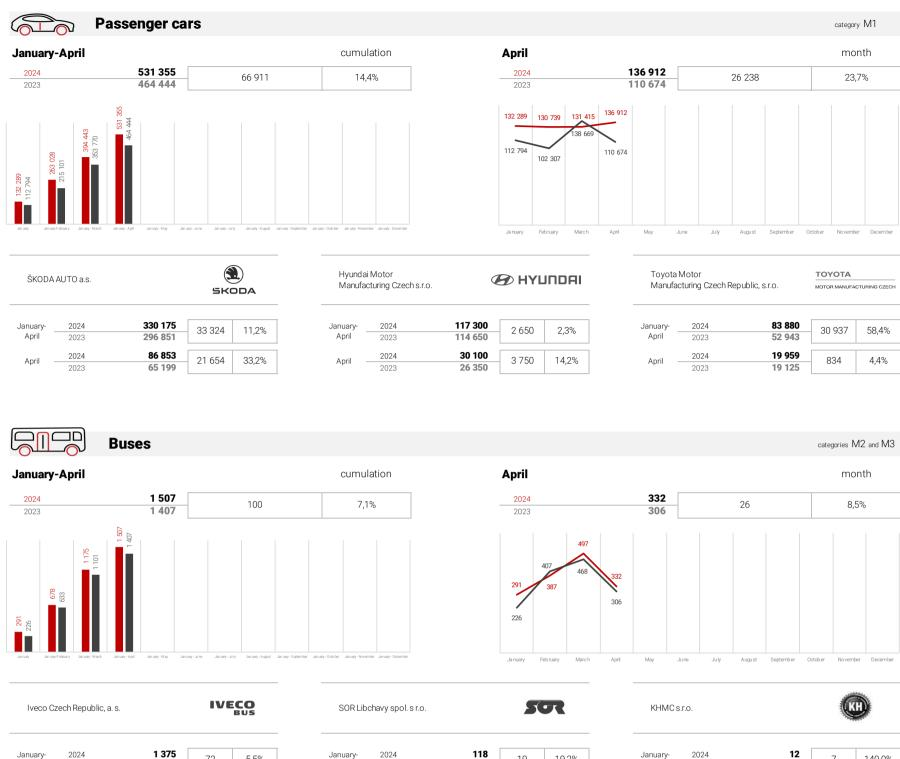
Vehicle production

in the Czech Republic



SDRUŽENÍ AUTOMOBILOVÉHO PRŮMYSLU



2023 1 303 72 5,5% 2024 307 29 10,4% 2023 278 29 10,4%	y- 2024	1 375	72	E E9/
		1 303	12	5,5%
2023 278	2024	307	20	10.4%
	2023	278	29	10,4%

January- April	2024	118 99	19	19,2%
April	2024	21	-7	-25,0%
	2023	28		

KHMC s	.r.o.			
January-	2024	12	7	140,0%
January- April	2023	5	/	140,0 %
April -	2024	2	2	n/a
April	2023	0	2	n/u

ŠKODA ELECTRIC a.s.	


April

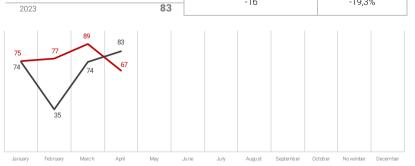
April

🕲 ŠKODA



Street Moto	rcycles						category L
January-April			cumulation	April			month
2024	308	40	1 5 99/	2024	67	16	10.2%





JAWA Moto spol. s r.o.



January-	2024	308	42	15,8%	
April	2023	266	72		
	2024	67			
April —	2024	67	-16	-19.3%	
	2023	83	10	-19,0 %	

© Sdružení automobilového průmyslu 22.05.2024

www.autosap.cz